

OPERATOR RESOURCES

PRESENTED BY HEATHER HIMMELBERGER, P.E. DIRECTOR SW EFC

When Did Operator Certification Start?

The Safe Drinking Water Act Of 1974, 1984, & 1996 Elle Gerleman

Why Certified Operators?

Protect Public Health

Increase Consumer Confidence in the Safety of Public Drinking Water





Certification Increases Operator Professionalism



Most professionals are certified in some way

Professional Engineers

Bar for Lawyers

Medical Board for Doctors

CPA for Accountants

Professional Surveyors

Teacher Certificates

EPA Requires Operator Certification But States Implement The Program

With no program, EPA can withhold 20% of the SRF funds



What Was Included in the Operator Certification Program?



9 Required Baseline Standards Required of Each State or Equivalent Program

Baseline Requirements

Authorization: States must have the legal authority to implement the program

Operator Qualifications: States had to state what qualifications operators needed to have (including testing)

Classification of Systems, Facilities, and Operators: States must classify facilities on the basis of size, complexity, source water, distribution

Enforcement: States needed to have regulations requiring compliance with operator certification

Certification Renewal: States needed to require renewal of operator certifications

Baseline Requirements

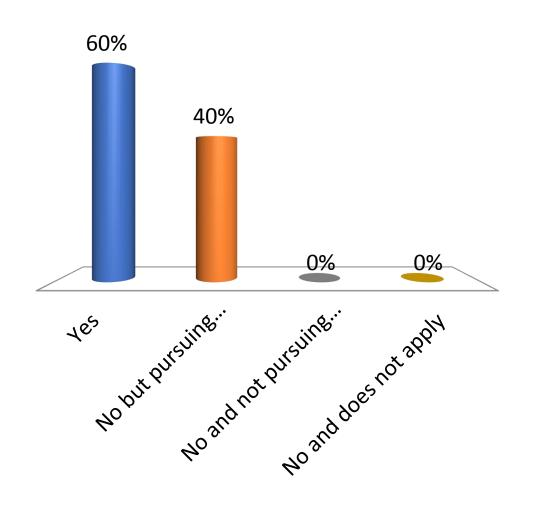
Resources Needed to Implement the Program: States needed to have adequate resources to fund and sustain the program

Recertification: States must have a way to recertify operators who let their certifications lapse Stakeholder Involvement: States need to have a process for stakeholder involvement at the beginning and on an ongoing basis

Program Review: State needs to have a process for reviewing its own program

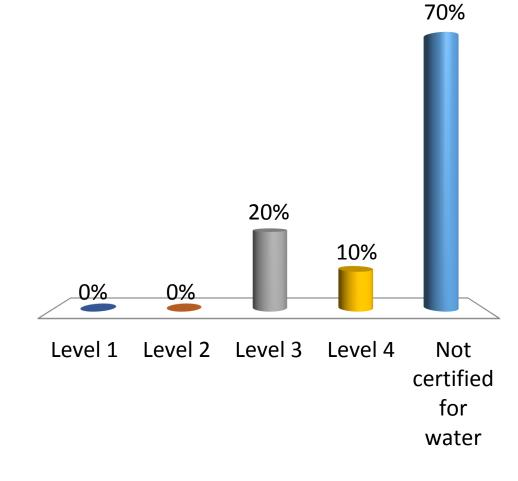
Are you a certified operator for either water or wastewater?

- A. Yes
- B. No but pursuing certification
- C. No and not pursuing certification
- D. No and does not apply



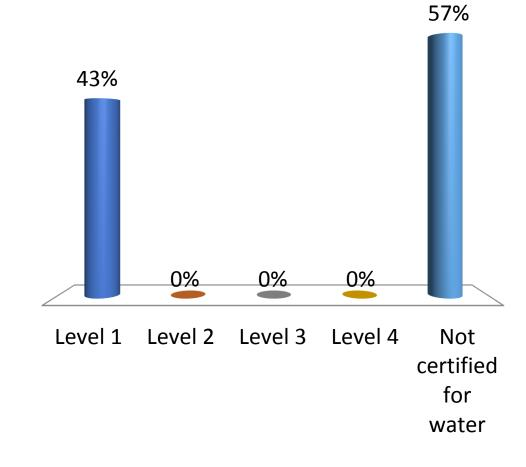
What is your certification level for water?

- A. Level 1
- B. Level 2
- C. Level 3
- D. Level 4
- E. Not certified for water



What is your certification level for wastewater?

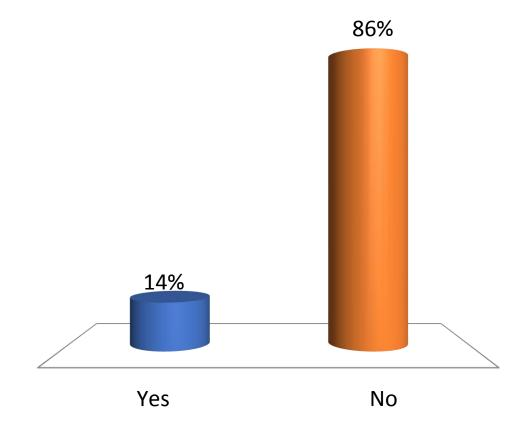
- A. Level 1
- B. Level 2
- C. Level 3
- D. Level 4
- E. Not certified for water



For your current certification, did you pass the test on your first try?

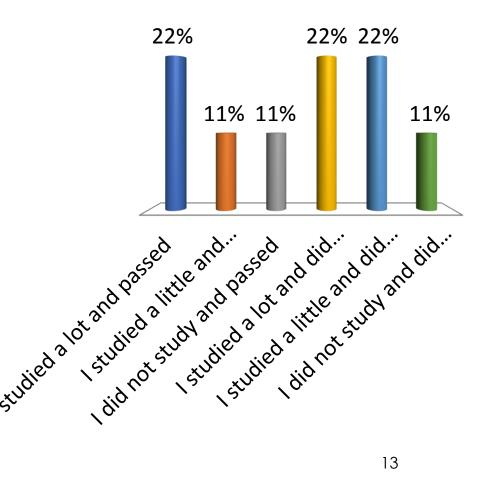
A. Yes

B. No




For the last exam you took, how much did you study?

- A. I studied a lot and passed
- I studied a little and passed
- C. I did not study and passed
- I studied a lot and did not pass
- E. I studied a little and did not pass
- F. I did not study and did not pass



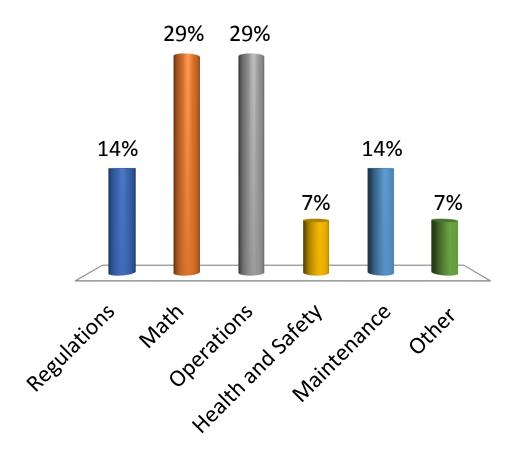
Typically, when I take an exam...

- A. I skip all the math
- B. I try but am mostly guessing at the math
- C. I am able to do most of the math
- D. I am able to do all of the math



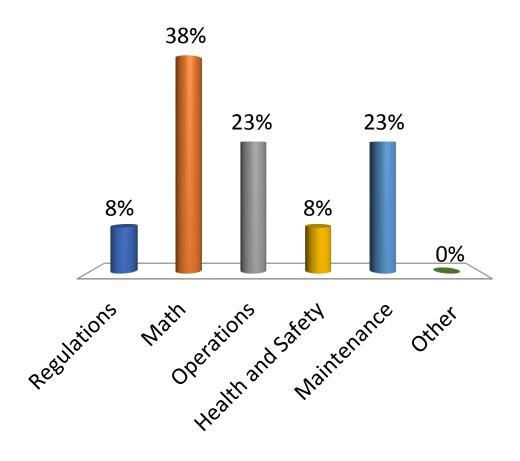
Which subject areas are you most comfortable with? Choose All

- A. Regulations
- B. Math
- C. Operations
- D. Health and Safety
- E. Maintenance
- F. Other



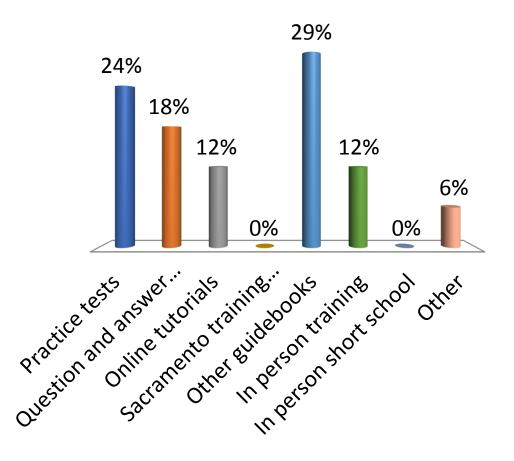
Which subject areas are you <u>least</u> comfortable with? Choose All

- A. Regulations
- B. Math
- C. Operations
- D. Health and Safety
- E. Maintenance
- F. Other



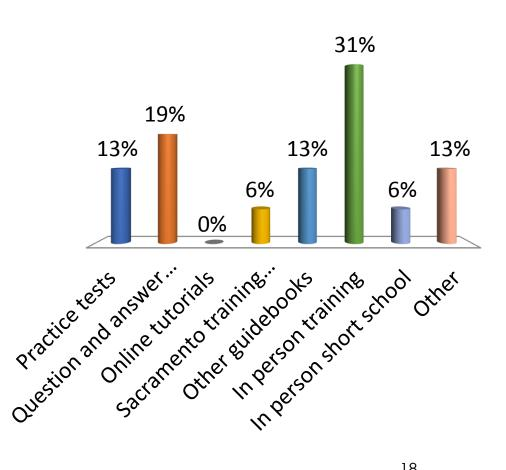
Which study aids have you used? Choose All

- A. Practice tests
- B. Question and answer guides
- C. Online tutorials
- D. Sacramento training guides
- E. Other guidebooks
- F. In person training
- G. In person short school
- H. Other




Which study aids do you think would be most helpful for you? Choose All


- A. Practice tests
- Question and answer guides
- C. Online tutorials
- D. Sacramento training guides
- E. Other guidebooks
- F. In person training
- G. In person short school
- Other



Why a Test?



Most Important Consideration



Resources to Help





Let's Look at the Jump Drives

CONTACT INFORMATION



SOUTHWEST ENVIRONMENTAL FINANCE CENTER

Heather Himmelberger: heatherh@unm.edu (505) 681-7437 Cell (505)277-0113 Office Department of Civil Engineering MSC01 1070 1 University of New Mexico, Albuquerque, NM 87131 505-277-0644 swefc@unm.edu http://southwestefc.unm.edu